

- Learn what consonants and vowels are
- When to use the upper and lower case
- How to pronounce the alphabets correctly

Aa Bb Cc Dd Ee Ff Gg Hh li Jj Kk Ll Mm Nn Oo Pp Qq Rr Ss Tt Uu Vv Ww Xx Yy Zz

Consonants

A speech sound that is pat made by pushing air Not through a small opening Ball or by blocking the air as Frog it leaves your mouth.

Vowels

A speech sound that is made by the air leaving the mouth.

During which the lips are opened.

Cat

Me

Moon

You

Aa Bb Cc Dd Ee Ff Gg Hh li Jj Kk Ll Mm Nn Oo Pp Qq Rr Ss Tt Uu Vv Ww Xx Yy Zz

Uppercase (Capital) letter

- The First Word of a Sentence
- Names and Other Proper Nouns
- Days, Months, and Holidays, But Not Seasons
- Capitalize Most Words in Titles
- Cities, Countries, Nationalities, and Languages
- Time Periods and Events (Sometimes)
- Title: Mrs, Mr
- Acronyms

The First Word of a Sentence

- The cat is sleeping.
- Where did I put that book?
- Hey! It's great to see you! How have you been?

Names and Other Proper Nouns

Names of cities, countries, companies, religions and political parties are also proper nouns

- My favorite author is Jane Austen.
- Tom and Diane met at Judy's house.
- Have you met my dog, Boomer?
- We experienced some beautiful Southern California weather last fall when we attended a Catholic wedding in San Diego.

Days, Months, and Holidays, But Not Seasons

- I hate Mondays!
- Tom's birthday is in June.
- Oh no! I forgot about Valentine's Day!

Capitalize Most Words in Titles

- Sense and Sensibility is better than Pride and Prejudice.
- The first movie of the series is Harry Potter and the Sorcerer's Stone.

Cities, Countries, Nationalities, and Languages

- My mother is British, and my father is Dutch.
- English is made up of many languages, including Latin, German, and French.
- I live in Amman.

Time Periods and Events (Sometimes)

- Most of the World War I veterans are now deceased.
- In high school, we studied the events that took place during the Roaring Twenties.

Titles

- Mr. and Mrs. Smith are going on a holiday.
- I met Dr. Rami today.

Acronyms

- Sarah works with NASA.
- I visited the USA.

NASA: National Aeronautics and Space Administration.

USA: United States of America

Acronyms

- Sarah works with NASA.
- I visited the USA.

NASA: National Aeronautics and Space Administration.

USA: United States of America

Lowercase letters



- Learn different pronunciations of the letter "A"
- Learn some rules that can help in pronouncing the letter "A"
- Acquire new vocabulary

Pronouncing the Letter "A"

- 1. Long-A "EY"
- 2. Short-A "A"
- 3. "UH"
- 4. Long-A "O"

Sound #1: "EY"

Rule #1: The vowel "A" is followed by a constant and then by the vowel "E"

Examples: cake, make, male, stale, fade, gate, crate

Sound #1: "EY"

Rule #3: When the vowel "A" has one consonant before it and two Rs after it.

Examples: carry, marry, larry

Sound #1: "EY"

Rule #3: When the vowel "A" is followed by a constant and then by the letters "le" or "less"

Examples: table, tables, cable, cables, staple, staples

Sound #2: "A" (like in can)

Rule #1: The vowel "A" just had one consonant after it.

Examples: Lap, bad, sad, cat, Pakistan, ban, map

Jordan, far, saw

Sound #2: "A" (like in can)

Rule #2: The vowel "A" is at the beginning of a word and the stress is placed on it

Examples: apple, animal, after, am

America, another

Sound #2: "A" (like in can)

Rule #3: When the vowel "A" is in

- 1. the middle of the word
- 2. Stress is placed on it
- 3. Doesn't follow the R or "le/les" rule

Examples: attack, black

Sound #3: "UH"

Rule: If the vowel "A" is at the beginning of the word but is not stressed

Examples: attack, America, another,

Sound #3: "AW"

Rule 1: When "A" is in the middle of a word and there is a "W" immediately after it.

Examples: lawn, yawn, saw

"au" "aw" "augh"

They all stand for the sound /o/

Examples: caught, author, lawn, saw

Practice

Sauce

Hat

Strawberry

Ant

Lable

Cape





• Learn different pronunciations of the letter "E"

• Acquire new vocabulary

Beginning 'e' /e/Edit /ee/ - Email /u/ - Effect

/e/

Especially

Establish

Estate

Escape

Entry

Emphasis

Entire

Ethnic

Every

Edit

Economic

Edge

Education

Element

Elephant

Embrace

Engine

Environment

Entire

Every

Excellent

Error

Extra - 'ex' is always /e/

Estimate

/ee/

```
Each - the 'ea' together creates /ee/
Easy
Easier
Eager
English - 'eng' always uses /ee/
England
```

Enormous

Email
Equally
Evening
Equal
Ecosystem
Evil

/ u /

- *Essentially
- *Election
- *Eliminate
- *Electric
- *Effect
- *Eventually
- *Event

- *Equipment
- *Emotional
- *Emergency
- *Electronics
- *Electricity
- * Economy
- *Enough



Middle 'e' /e/-Breade

/ee/ - Green

/ e /

Tell Fell Test

Bread Hello Nest

Get Set West

When Met Dent

Ready Shelf Bend

Steady Pledge Sent

/ee/

Seen Sleep

Spleen Feet

Beast Sheep Heel

Feed Deep Bean

Deed Greed

Leave Heal

```
End'e'
   Silente
 /ee/ - see
/ei/ - resumé
```

Silent E

Taste

Orange

Paste

Five

Make

Opposite

Lime

Lake

Blue

Shake

Axe

Bake

/ee/

Knee Three

See

Free Flee

She Flea

He Me

Tree Tea





- How to greet people formally and informally
- Titles used to address people formally
- How to greet people you haven't seen in a long time.

FORMAL GREETING

(General greetings)

- · Good morning
- Good afternoon
- Good evening
- Hello
- How do you do?

FORMAL GREETING

(Greeting a person you haven't seen for a long time)

- It's always a pleasure to see you.
- It has been a long time.
- How long has it been?
- I'm so happy to see you again.

FORMAL GREETING

(Titles)

- Mr.(Mister)
- Master
- Mrs.
- Miss
- Ms.

- Sir
 - Madam
 - Ma'am

MRS. + Last Name

When addressing a married woman.

E.g. Hello MRS. Johns.

MISS + First Name / Last Name

When addressing young girls and women under 30 that are unmarried.

E.g. Hello Miss Johns. Hello Miss Farah. (neutral title)

MS. + Last Name

When you are not sure of a woman's marital status.
When she is over 30 years.

E.g. Hello MS. Smith.

MR. + Last Name

When addressing men, whether they are married or unmarried.

E.g. Hello MRS. Johns.

MASTER + First Name

When addressing young boys. Once they mature, they are typically referred to as "mister," regardless of their age or marital status.

E.g. Hello Master Rashed.

INFORMAL GREETING

(General greetings)

- Hi/Hey
- What's up? (What is up?)
- Good to see you.
- · Yo!

INFORMAL GREETING

(Greeting a person you haven't seen for a long time)

- Long time no see.
- · Where have you been hiding?
- It's been ages since we last met.
- I haven't seen you in a month of Sundays!
- It's been a while.



- Different phrases are used to say goodbye
- When to use each phrase

The use of the phrases depends on situations and the people involved, their social status, and personal relationship.

SAYING GOODBYE POLITELY AFTER MEETING SOMEONE

- Nice to see you.
- It's been lovely to see you.
- It was great to see you.
- Good to see you.
- Have a lovely/nice evening.
- Have a good day.

LEAVING AND SAYING GOODBYE

- All right, everyone, it's time to head off.
- Anyway, guys, I'm going to make a move.
- Ok, everyone, it's time to leave you.
- See you later / tomorrow / soon.
- Talk to you later!

SAYING GOODBYE IN A HURRY

- I'm so sorry, I've got to rush off / run/hurry!
- I'm afraid I'm going to have to rush off / run/hurry!

SAYING GOODBYE TO YOUR HOSTS

- Thanks very much for dinner/ lunch - it was lovely!
- Thank you very much for having me.

INFORMAL GOODBYE

- Take care
- Bye!
- Later man/bro!
- Have a good one!
- It's time to be going!
- So Long!
- Catch you later
- Smell you later

VERBITO BE)

Simple present

- When to use the verb to be in the simple present
- Different forms of the verb to be

Use of the simple present of to be

• To refer to something true at the present moment.

E.g.

I am 21 years old.

Jordan is in the middle east.

You are a student.

Use of the simple present of to be

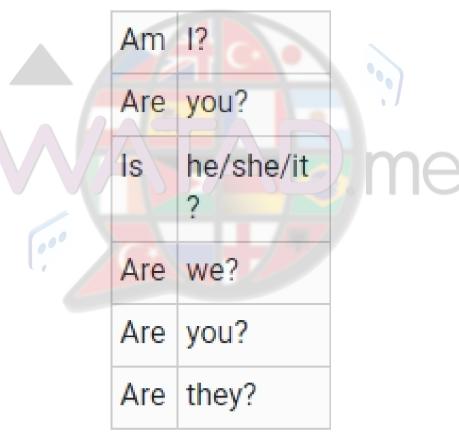
• To refer to a present or general state, whether temporary, permanent, or habitual.

E.g.
She is happy.
They are helpful.

AFFIRMATIVE FORMS OF THE VERB TO BE

Subject Pronouns	Full Form	Contracted Form
	am	'm
you	are	're C
he/she/it	is	's
we	are	're
you	are	're
they	are	're

INTERROGATIVE FORMS OF THE VERB TO BE:



NEGATIVE FORMS OF THE VERB TO BE:

Subject Pronouns	Full Form	Contracted Form
	am not	'm not
you	are not	aren't
he/she/it	is not	isn't
we	are not	aren't
you	are not	aren't
they	are not	aren't

Examples:

- Is Sarah Jordanian?
- No, she isn't. She's American.
- What about her parents? Are they American?
- Yes, they are. They are American.

PRACTICE

Fill in the blanks with the right form of to be (am, are or is)

```
Nadia and Sarah ..... friends.
The book ..... expensive.
I ..... Jordanian.
These women ..... happy.
..... you a student?
```

PRACTICE

Fill in the blanks with the right form of to be (negative or affirmative form of to be)

```
Is she French? No, she ......

Are you a student? Yes, I .....

Are they in Jordan? No, they .....
```

VERBITOBE) Simple past

- When to use the verb to be in the simple past
- Different forms of the verb to be

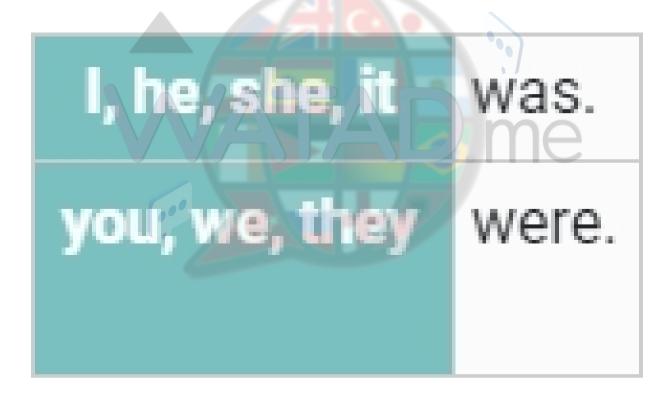
Use of the simple past

• The simple past is used principally to describe events in the past.

E.g.

I was a student.

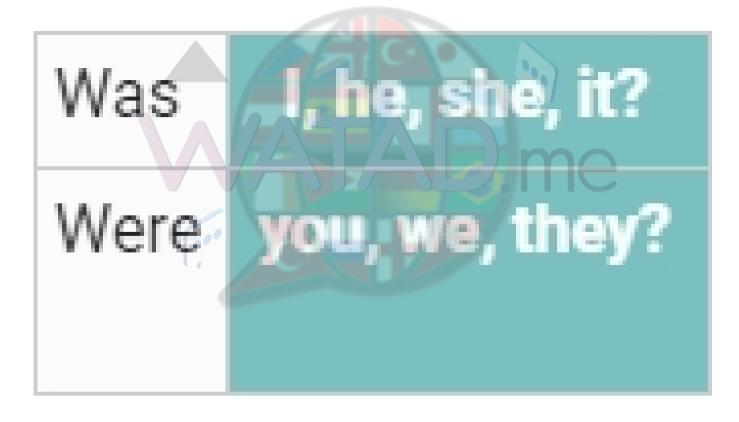
AFFIRMATIVE FORMS OF THE VERB TO BE



Examples:

- I was in London in 1999.
- We were at the mall.
- She was home.
- They were sick.

INTERROGATIVE FORMS OF THE VERB TO BE:



Examples:

- Were you in London last year?
- Was Pam at the mall?
- Were they in Jordan?

NEGATIVE FORMS OF THE VERB TO BE:

Subject Pronouns	Full	Contracted
I, he, she, it	Was not	wasn't
you, we, they	Were not	weren't

Examples:

- I wasn't in Paris in 1999.
- We weren't at the gym.
- She wasn't sick.

PRACTICE

Put the verb "to be" into the simple past:

```
I ..... at the hospital.
We ..... in Canada.
She ..... sad.
..... you a student?
Sandy and Jane ..... at the mall.
```

GIVING AND ASKINGFOR PERSONAL INFORMATION

- How to introduce yourself
- How to ask people for their information

NAME

- My name is
- I am
- My full name is
- You can call me
- They call me

AGE

- I am years old.
- I am

- I'm in my early ...
- I'm in my mid ...
- I'm in my late ...

```
twenties (+20)
thirties (+30)
forties (+40)
fifties (+50)
sixties (+60)
```

PLACE

Place you are from Place you grew up in Place you live in

PLACE YOU ARE FROM

- I am from
- I come from
- I hail from
- I was born in
- I'm (nationality)
- I am originally from

PLACE YOU GREW UP IN

- I grew up in
- I was raised in

PLACE YOU LIVE IN

• I live in

OCCUPATION



ASK ABOUT THE NAME

```
What is your name?
What do they call you?
```

I am and you are?

ASK ABOUT THE AGE

How old are you?
When were you born?
What year were you born in?

ASK ABOUT THE PLACE


Where are you from?
Where do you live?
Where were you born in?
Where did you grow up in?

ASK ABOUT THE OCCUPATION

What do you do? What is your job?

Practice

1. Hello,?	lam Jane.
2. Where are you from?	
3?	I'm in my early 20s.
4?	llive in Amman.
5. What do you do?	• • • • • • • • • • •



- Learn numbers 0-100
- Learn correct pronunciation

0 - 12

- Zero 0 (zeerow)
- One 1 (wuhn)
- Two 2 (too)
- Three 3 (three)
- Four 4 (for)
- Five 5 (five)

- Six 6 (siks)
- Seven 7 (seh.vn)
- Eight 8 (ayt)
- Nine 9 (nine)
- Ten 10 (ten)
- Eleven 11 (uh·leh·vn)
- Twelve 12 (twelv)

13-19

```
/tiin/
• 13 thirteen(thr·teen)
• 14 fourteen(for teen)
• 15 fifteen (fifteen)
• 16 sixteen (sik·steen)
• 17 seventeen
 (seh·vuhn·teen)
• 18 eighteen (ay·teen)
• 19 nineteen (nine teen)
```

20-90

/ tiː/

- 20 twenty(twentee/tweny)
- 30 thirty (thur tee)
- 40 forty (for.tee)
- 50 fifty (fiftee)
- 60 sixty (sik·stee)
- 70 seventy (seh·vuhn·tee)
- 80 eighty (ay·tee)
- 90 ninety (nine·tee)

PRACTICE

Listening activity

Write down the 8 numbers being said.

- 16 sixteen
- 60 sixty
- 28 twenty-eight
- 50 fifty
- 14 fourteen
- 76 seventy-six
- 80 eighty
- 45 forty-five

Cardinal Managers Numbers

We use ordinal numbers for...

Position



Floors



School Grade



the date



Kings and Queens





Queen Elizabeth II, which is pronounced Queen Elizabeth the second.

Birthdays



'Her 60th birthday is tomorrow.'

'Today is our 5th wedding anniversary.'

Ordinal Numbers





first



second



third



fourth



fifth



sixth



seventh



eighth



ninth



tenth



eleventh

twelfth



thirteenth



fourteenth



fifteenth



sixteenth



seventeenth



eighteenth



nineteenth



twentieth



twenty first

twenty second

twenty third



twenty fourth

twenty fifth

twenty sixth

twenty seventh



twenty ninth



thirtieth



thirty first

Examples:

- My birthday is February 15th.
- The library is on the third floor.
- First, fold the piece of paper in half. Second, fold the piece of paper again.

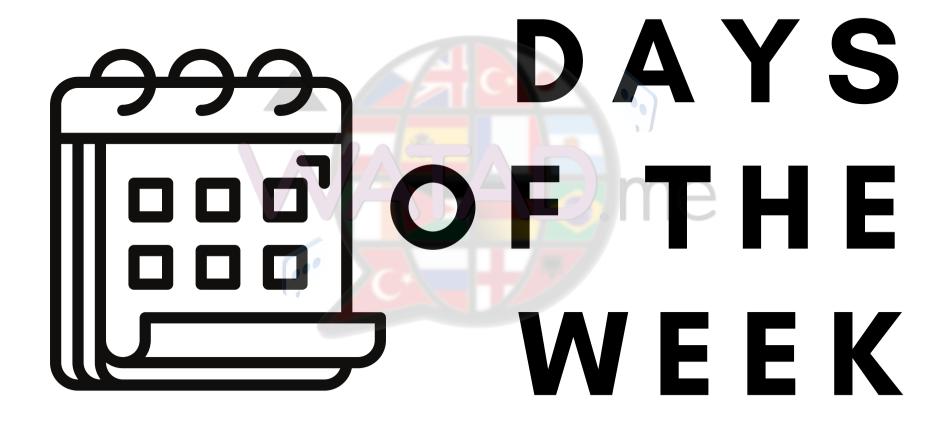
Practice

- He's in the _____ grade. (6)
- I came _____ in the race. (2)
- Next week is my grandma's

____ birthday. (81)

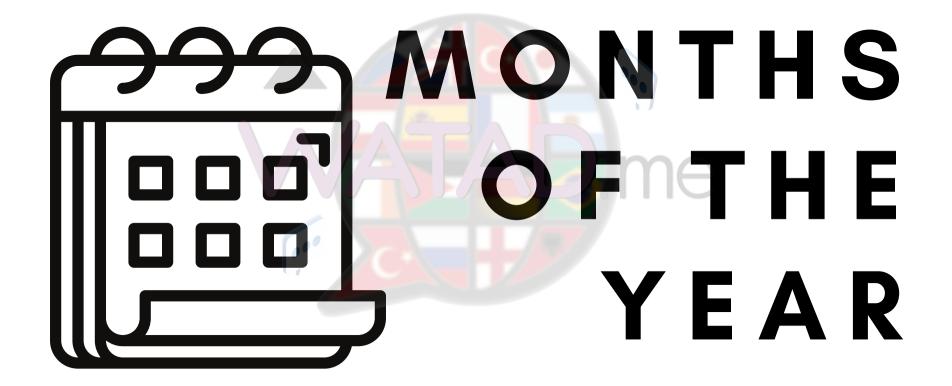
January is the ____ month of

the year.



- Sunday (suhn·day)
- Monday (muhn day)
- Tuesday (tuw-zday/t(y)uw-zday)
- Wednesday (wenz·day)

- Thursday (thurz·day/thuhz·day)
- Friday (fraiday)
- Saturday (sa·tr·day/sa·tuh·day)



- January (jan·yoo·eh·ree)
- February (feh·byoo·eh·ree)
- March (ma.rch/maach)
- April (ay-pril)
- May (may)
- June (joon)

- July (juh·lai)
- August (aw.guhst)
- September (suhp tem br)
- October (aak·tow·br)
- November (noh·vem·br)
- December (duh·sem·br)



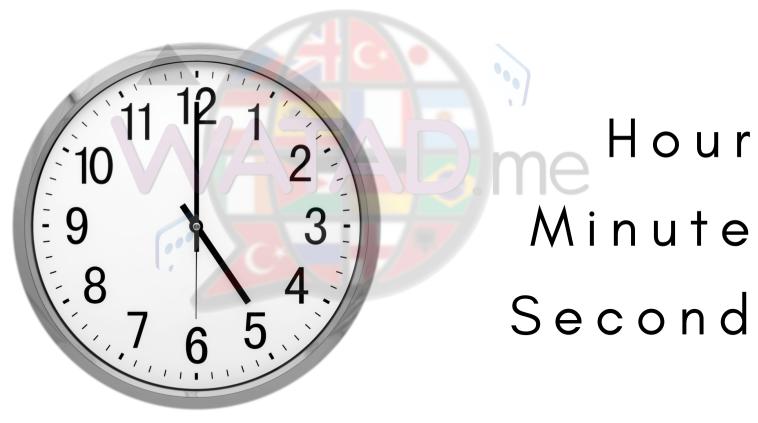
- Difference between clock and time
- How to ask for the time
- How to tell time

CLOCK VS.TIME What is the clock?

ASKING ABOUT THE TIME

- What time is it?
- What's the time?
- Have you got the right time?
- Do you have the time?

TELLING THE TIME



TELLING THE TIME

Digital: the easierway - "five fifty "

 Classical: you say the minutes first then the hour - "ten to six"





Digital	lt's	lt's
2.00	two o'clock	two
2.06	six minutes past two	two oh six
2.09	nine minutes past two	two oh nine
2.12	twelve past two	two twelve
2.15	a quarter past two	two fifteen
2.20	twenty past two	two twenty
2.25	twenty-five past two	two twenty-five
2.30	half past two	two thirty
2.35	twenty-five to three	two thirty-five

2.40	twenty to three	two forty
2.45	a quarter to three	two forty-five
2.50	ten to three	two fifty
2.55	five to three	two fifty-five
2.57	three minutes to three	two fifty-seven
2.58	nearly three o'clock	two fifty-eight
3.00	three o'clock	three

PRACTICE

What time is it?



PREPOSITION OF TIME

Learn the prepositions (at, on, and in).

Know when to use **at, on**, and in.

ON

'on' is used for DAYS, DATES, or A SPECIFIC PART OF A DAY

DAYS

on Monday

on Friday

on Sunday

DATES

on February 15th

on July 7th

on April 1st

PARTS OF SPECIFIC DAY

on Monday morning

on Friday evening

on Saturday night

IN

'in' is used for MONTHS, YEARS, or PERIODS OF TIME

MONTHS

in June

in February

n December

YEARS

in 1985

in 2019

in 1066

PERIODS OF TIME

in the summer

in the 80's

in the past



'at' is used for specific times such as TIMES OF DAY, MEAL TIMES, HOLIDAYS, etc.

TIMES OF DAY

at 4 o'clock

at 10:30

at midnight

MEAL TIMES

at lunch time

at breakfast

at dinner time

HOLIDAYS

at Christmas

at Thanksgiving

at the weekend

IN ON AT

Kevin's birthday is _____
December.

```
I get up ____7 O'clock.
```

```
lt's so cold ____ winter.
```

```
I moved to England ____ 2018.
```

```
I saw a musical ____ March 2nd.
```

DEFINITE AND INDEFINITE ARTICLES

- What an article is
- Difference between definite and indefinite
- Correct usage of "a", "an" and "the"

Definite vs. Indefinite

- Definite is when you specify the thing or people you're talking about
- The definite article is the.
- Indefinite is when you don't specify the things or people you're talking about
- The indefinite
 article is a / an.

The

It's used when the speaker talks about a specific object that both the person speaking and the listener know.

Examples:

- The board is big.
- The room is small.

A / An

A: is used before a consonant sound An: is used before a vowel sound

Examples:

- I bought a dog.
- She's looking for a university.
- I'll be there in an hour.
- I saw a horse.

Use of definite and indefinite

Examples:

- I bought a house. The house is very big.
- She went to a Chinese restaurant. The restaurant was very good.

First time --> an / a
next time you repeat --> the



- Learn new keywords.
- Learn how to ask for directions.
- Learn how to give directions





go straight



turn right



turn left




on the right



on the left



next to



between

Key Expressions

Where is the school?



Where is the post office?



Where is the police station?



Where is the zoo?



Where is the train station?




Where is the airport?




Where is the restaurant?



Where is the park?



Where is the park?



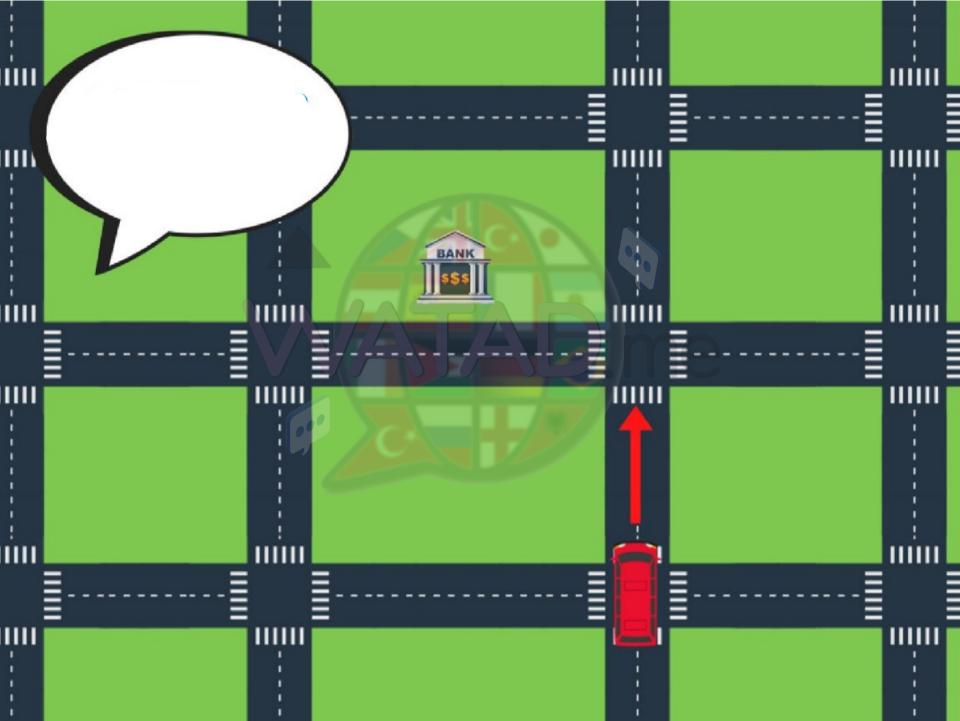
Where is the bank?



Let's Practice

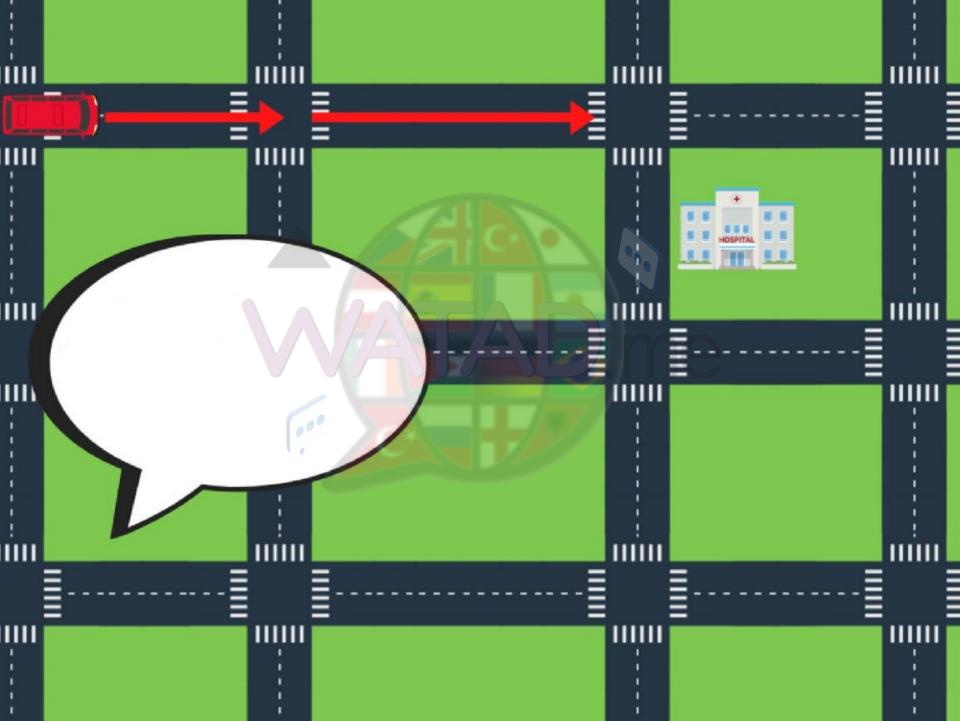
Where is the bank?





Where is the hospital?





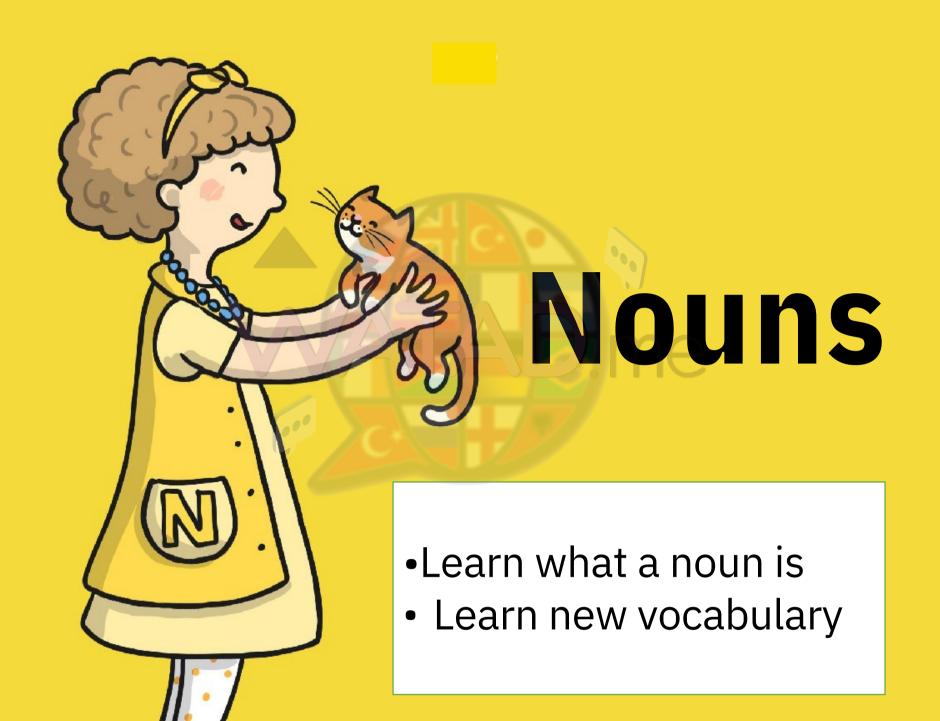
Your Turn



Choose a car on the map as your starting point. Then ask your partner

Where is the?

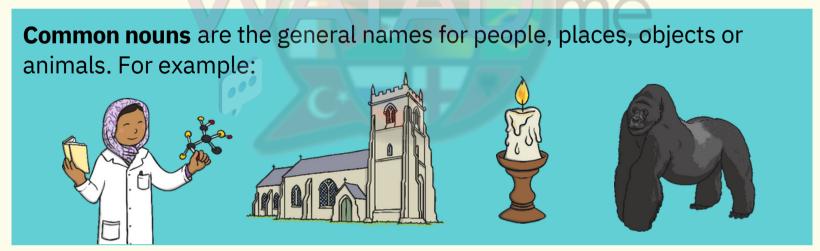




What is a **noun?**

A noun is a naming word. Nouns are used to identify people, places, objects, animals or ideas. There are several different types of nouns; we most commonly use 'common nouns'.

So, what is a common noun?




Proper nounse different in that they name specific places, objects or people. A proper noun should always start vaitital letter.




Months of the yeardays of the week
, , some
are also considered to be
religious events and brand
proper nouns.

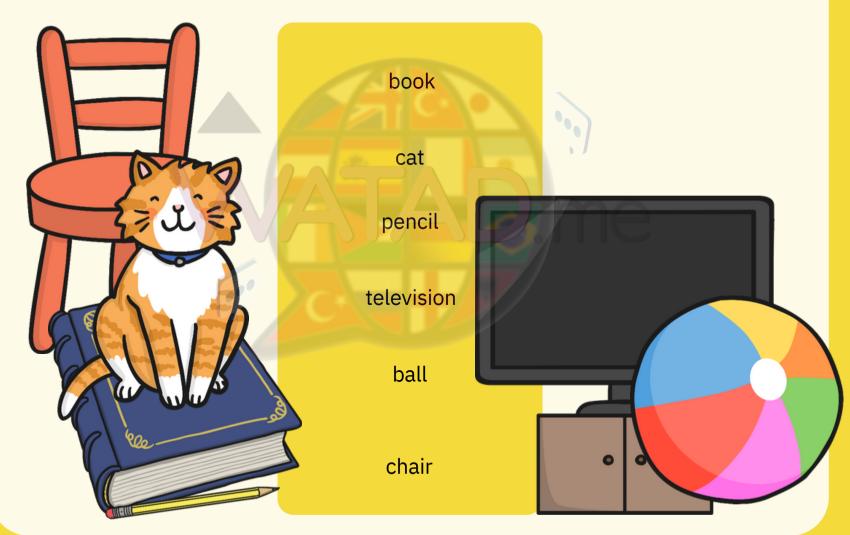
Name of a Person



Name of a Place



Name of a Thing



Find the Nouns

Look at the words below. Which ones are nouns?

candle	pretty	dancing	owl
bird	Joshua	flying	plane
car	tree	brown	crispy
tall	trousers	t-shirt	bed
dog	jacket	skipping rope	shiny


The dog is wet.



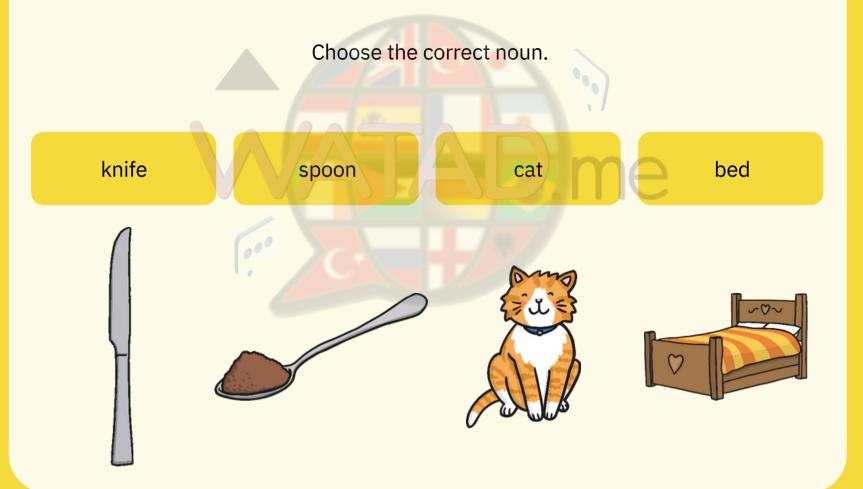
The trousers are blue.



Look at the beautiful owl.



Something you use for cutting bread.



An animal that barks.

Choose the correct noun.

chair dog Ben light


A place you go to learn.

Choose the correct noun.

park school recorder candle

Something you use to write with.

Choose the correct noun.

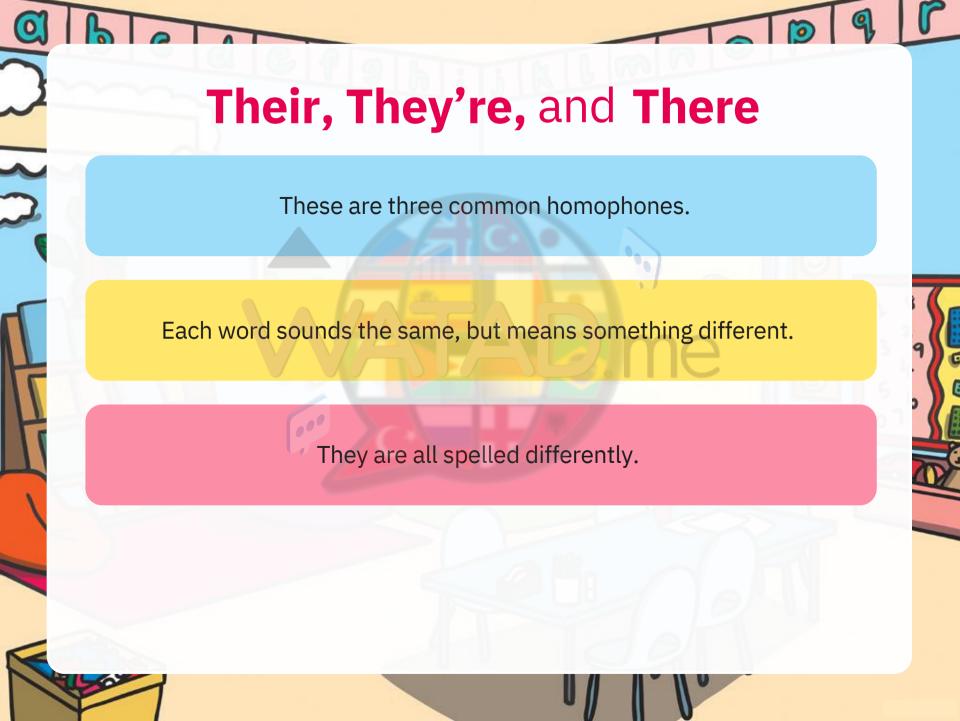






- Learn what homophones are
- Learn new vocabulary





there

There refers to a place or position.

The children are playing over there.



There is an aeroplane in the sky.



their

Their is a possessive adjective. This means it shows ownership or belonging.

Their lunch was very tasty.



The children are wearing their school uniform.



they're

They're is a contraction. This means it is a shorter way of saying 'they are'.

They're playing a game together.



They're running around the track.

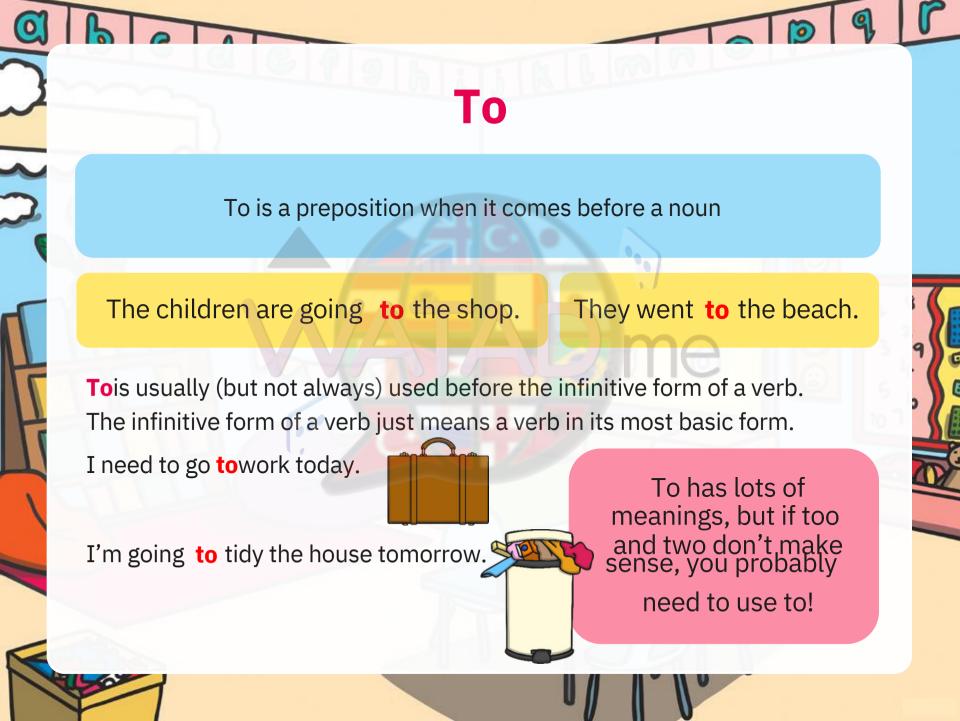


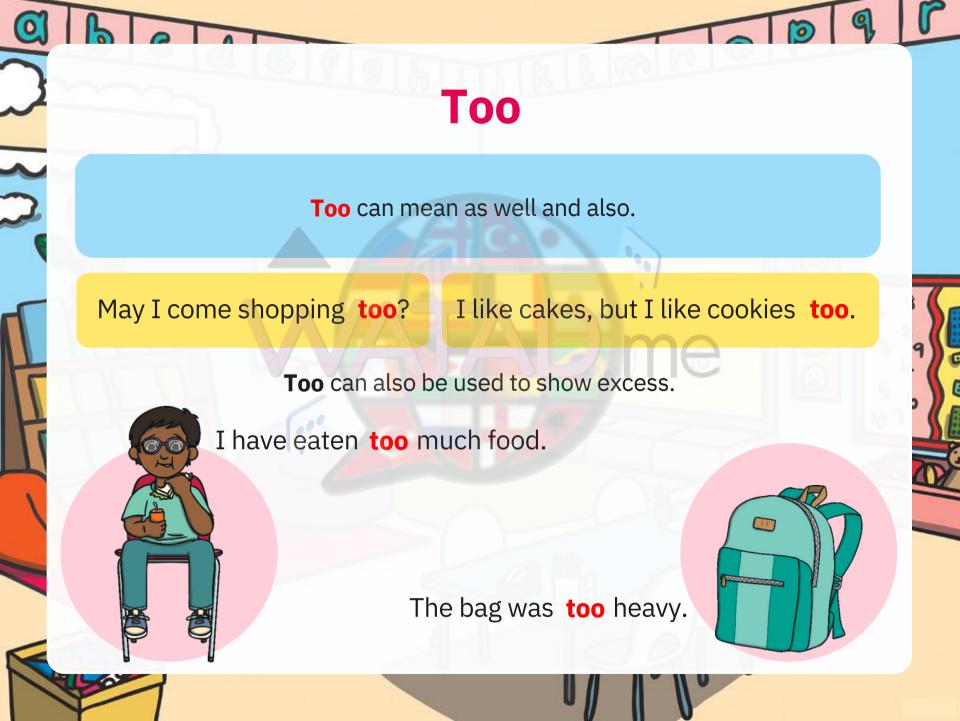
there, their and they're

They're all talking to their friends over there .






















More Homophones

break

here

night

brake

hear

knight



More homophones

son

sun

ate

eight

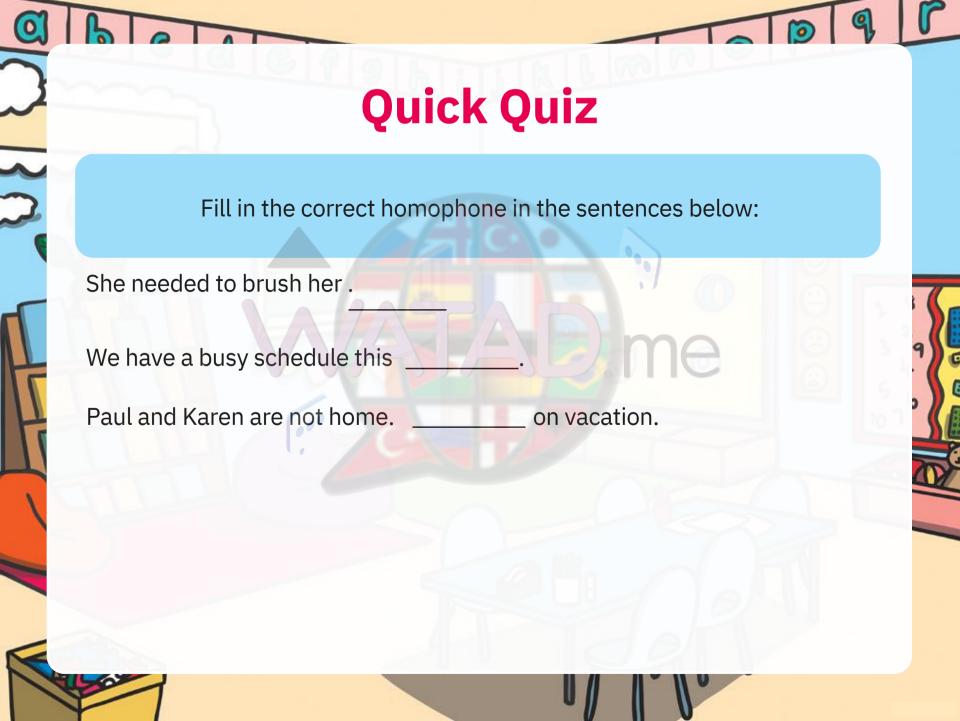
night

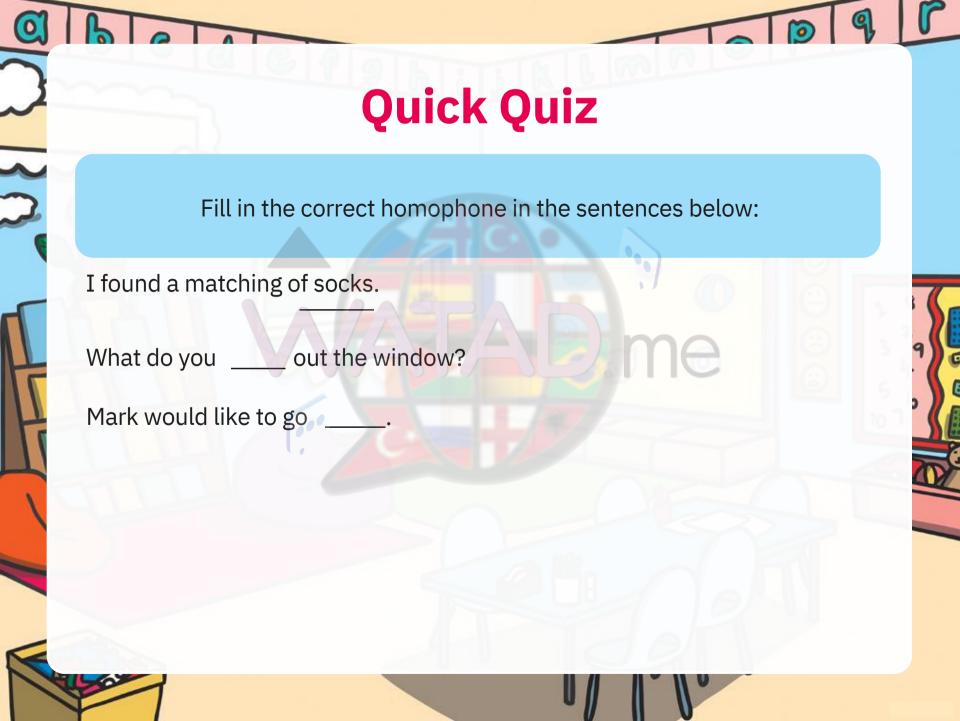
knight

flour

flower







Idioms and Their Meanings Learn new idioms

Learnwhento use idioms

Telephone Language

Learn new phrases

Learn new telephone vocabulary

Practice

Phrases:

- Answering the phone (formal and informal)
- Introducing yourself
- Asking to speak with someone
- Connecting someone
- Ending a conversation

Note:

Caller unknown
means the person
answering the
phone doesn't
know who's
calling.

Answering the phone

(Informal)

Hello. ---- here.

Hi, ----. How are

Hey, ----. What's up?

Answering the phone

(Formal)

Hello? -----speaking.

Doctor Martin's office. May I know who's calling, please?

---- speaking.
Who's calling,
please?

Answering the phone

(Formal)

Thank you for calling
Jeans Plus. --speaking.

Hello ----. Nice to hear from you.

Hello ----. How can I help you?

City Library. ----speaking. What can I
do for you, ----?

Introducing yourself

Hey ----. It's ----calling.

Hello ----. This is ---- calling from Big Boyz Autobody.

Hi. It's ---- from the dentist's office here.

Hello, this is -----calling.

Asking to speak with someone

- Hi. Is Nina there?
- Can you put Michael on?
- Can I talk to Josef?
 Tell him Marilyn's calling.

Asking to speak with someone

- May I speak to Mr.
 Green in the
 accounting
 department, please?
- Good morning. Is Dr Martin available, please?

Connecting someone

- Just a sec. I'll get him.
- Hang on a moment. I'll see if she's in.

One moment please. I'll see if he's available.

Connecting someone

Please hold
while I put you
through to the
manager's
office.

All of our staff are busy at this time.
Please hold for the next available person.

Ending a conversation

I have to let you go now.)

Thanks for calling. Bye for now.

Well, I guess I'd better get going.

Talk again soon, OK?

Ending a conversation

I have another call coming through. I'd better run.

I'm afraid that's my other line.

I'll talk to you again soon. Bye ----.



Decide if the sentences are true or false

Phone call 1

1. Josh and Tamara are having some problems.

2. Tamara doesn't leave a message.

Decide if the sentences are true or false

Phone call 2

1. Mr. Bunn is on vacation.

2. Mr. Abernathy wants Mr. Bunn to email him.

Phone call 3

1. Andy is going to arrive at 10:30.

2. Andy wants Laurence to text him.

Phone call 1

1. T - they had an argument

2. F - she leaves a message; she wants to apologize to Josh.

Phone call 2

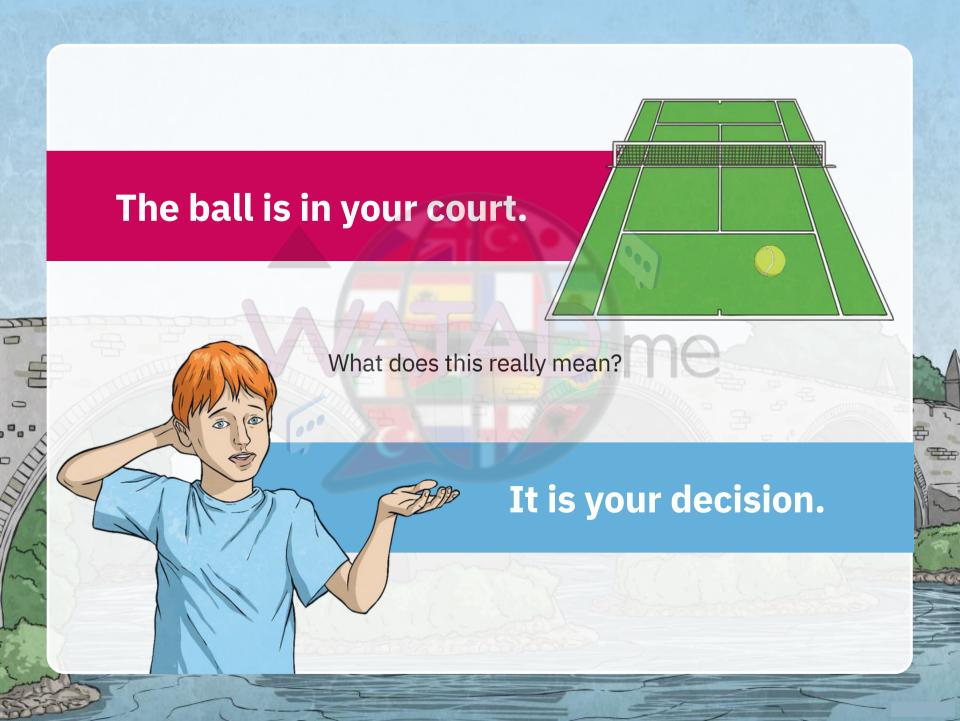
1. F - he's in a meeting

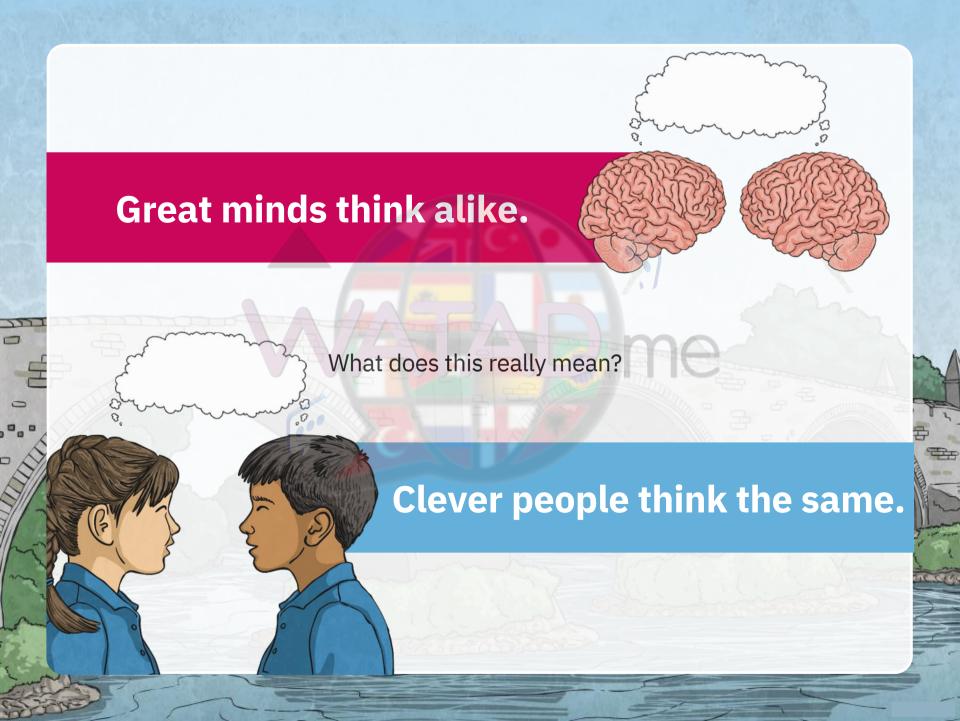
2. T

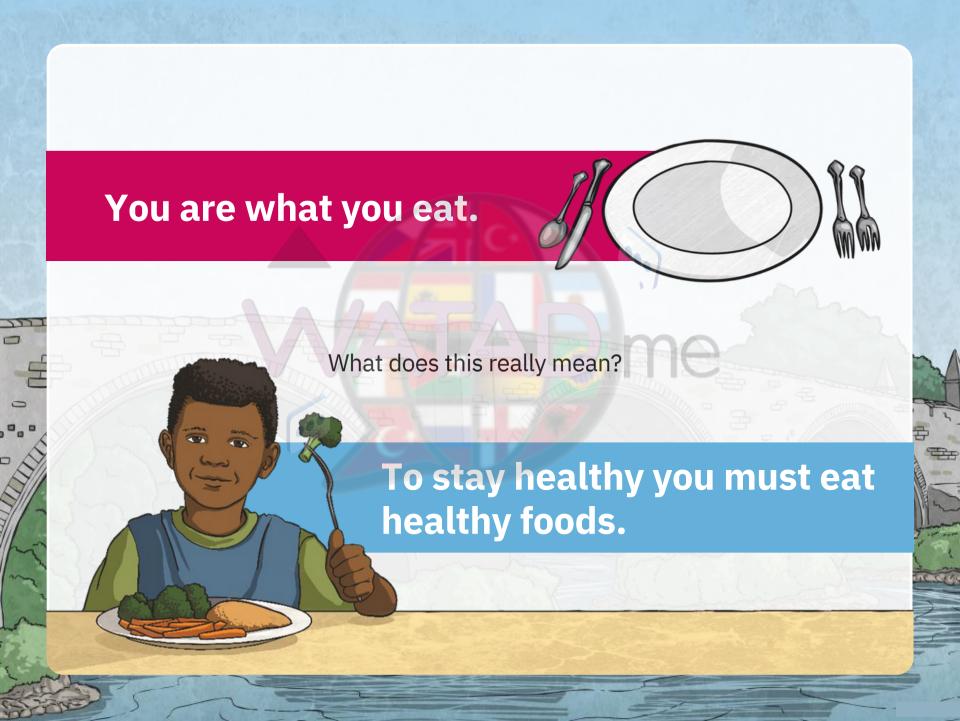




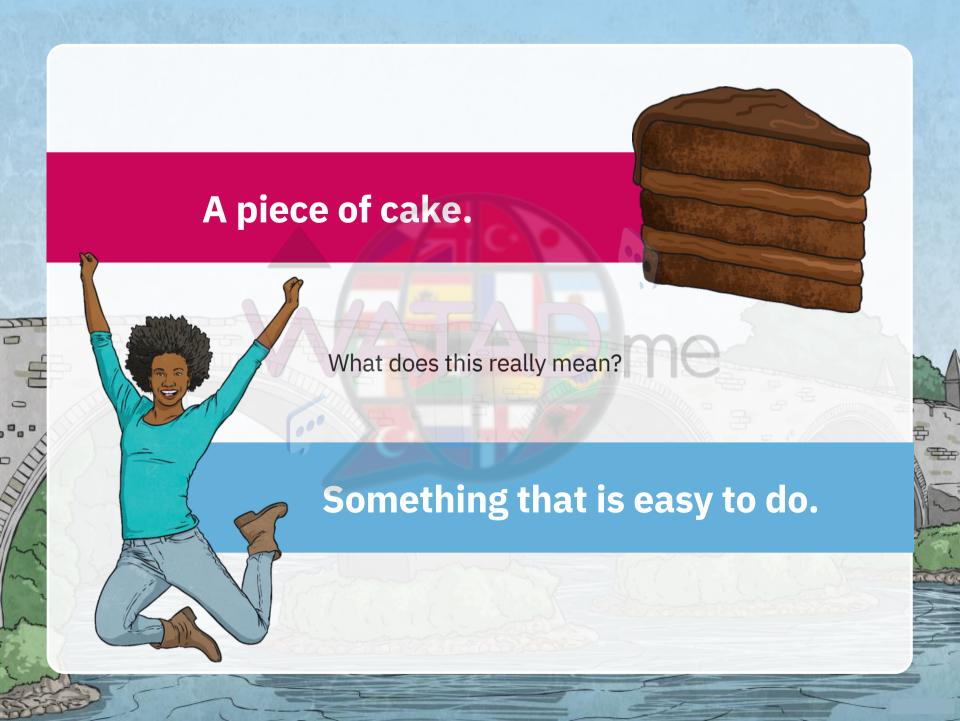
An idiom is a saying that doesn't mean exactly what is written; they have hidden meanings.











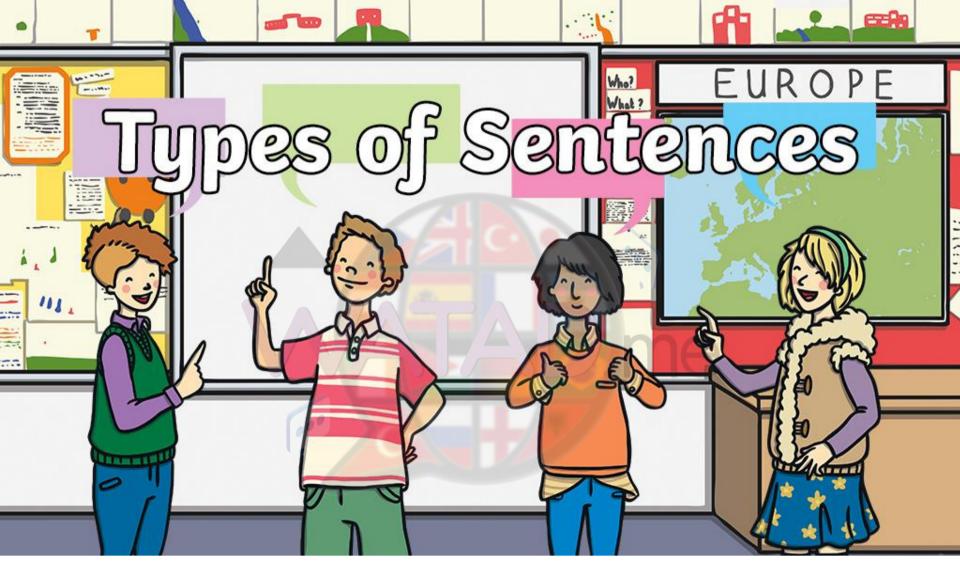












- To Identify different sentences
- Learnthedifferencebetweeneverysentence
- Howto read the sentences



Statements

Statements are sentences which tell you a fact, opinion or idea.

Example:
A rainbow has 7 colours.
They are beautiful to look at.



2

Questions

Questions are sentences that ask you something. They usually end with a question mark.

Example: What did you have for dinner?





Commands

They are often urgent or angry, can be very short and contain an imperative verb. Commands Imperative verbs are also known as 'bossy verbs'-they tell people what to do.

Example: Help me! Stop it.



4

Exclamations

An exclamation is used when someone is surprised. It always starts with 'How' or 'What' and contains a noun and a verb.

Example: What big feet you have!



How wonderful that is!

exclamation

command

statementquestion

Are you playing football today?

exclamation

command

statementquestion

Clean that mess up, please.

exclamation

command

statement

question

I really like snowy weather.

statement

command

exclamationqu

stion

Come here now.

exclamation

command

statementquestion

Using Full stops

- To learn what a full stop (period) is
- To learn when to use a full stop

Learning Objective:

• Use a full stop in a sentence.

Success Criteria

• I know that full stops are needed at the end of a sentence.



With your talking partner...

Where should we use full stops in our writing?

Be ready to give your ideas!



Ending Sentences

Full stops are always used to show where a sentence has ended.

I love to eat cake.

Practise

Can you spot where the full stop will be added in these sentences?

Have a go on your whiteboard.

I want chips for dinner

I want chips for dinner.

Ben and Sam went on a holiday to Fiji Ben and Sam went on a holiday to Fiji.

Getting trickier...

Add full stops in the right places in these sentences.

Remember -the end of a sentence.

I like going to the beach

My favourite food is cheese

I like to read my book in bed

My mum told me to tidy my room

The trickiest...

Add full stops in the right places in these sentences.

Remember -the end of a sentence.

I fed my dog after school He had chicken

My brother plays rugby every weekend He

I wish I had a magic lampI would wish for lots of sunshine

The pirate followed the treasure map He dug the treasure up and found stacks of gold

Using Commas

- Whatisacomma
- To learn when to use a comma

Commas should be used:

1. To separate items or adjectives in a list.

For example:

His favourites puddings were apple pie, rhubarb crumble and ice cream.

Monika wore a red, blue, purple and white jumper.



Note that a comma is not normally used before the final item in a list.

It is, however, acceptable to use a comma before the final item if it could otherwise cause confusion.

For example:

His favourite puddings were apple pie, rhubarb crumble, and jelly and ice cream.

The use of the final comma indicates that 'jelly and ice cream' is considered a single item.

Commas should be used:

2. Before these conjunctions: for, and, nor, but, or, yet, soto separate two independent clauses.

For example:

She was a fantastic cook, but she would never be as good as her mother.

He had a toothache, so he rang the dentist.

3. To separate a fronted adverbial from the rest of the sentence

For example:

Given the terrible weather conditions, the crew of the yacht were lucky to complete the race.

As the last ray of sun disappeared, Yasminecrept silently out of the house.

4. To indicate parenthesis

Parenthesis in a sentence adds information and can be removed without changing the meaning.

For example:

Milan, the cleverest boy in the class, was often late for school.

CBBC, which is based in Manchester, is a popular children's TV channel.

5. To separate direct speech from the rest of a sentence

For example:

"Martina," called Mum, "it's time to leave for school."

"Stop right there," the man commanded. "This is private property."

A comma is not always needed in direct speech if another punctuation mark is used to separate the speech from the rest of the sentence.

For example:

"Give me the money!" he snarled.
"Where have you been?" asked Dad.

NOT

"Give me the money!," he snarled. "Where have you been?," asked Dad.



6. To separate main and subordinate clauses

For example:

While you're waiting, you can read a magazine.


Although I love football, swimming is my favourite sport.

7. To separate elements in a sentence that express contrast

For example:

He thought the building was enormous, but ugly.

She enjoyed the music in the show, not the acting.



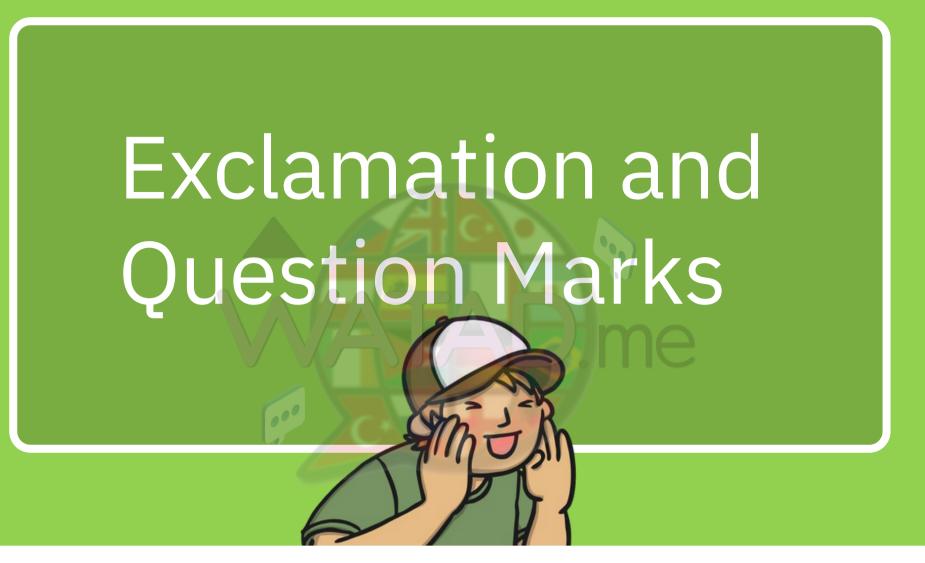
8. To separate dates, years, towns etc.

For example:

I grew up in Kentish Town, North London.

My gran was born on March 25th, 1942.





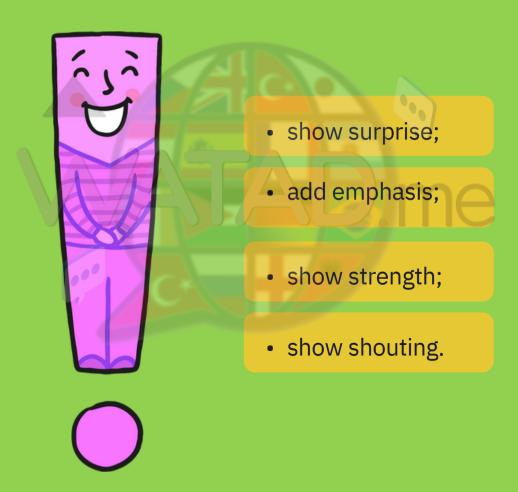
- To learn what anexclamation mark is
- Tolearn what a question mark is
- To learn when to use an exclamation mark

This is an exclamation mark.



You can use it in a few ways...

Use exclamation marks to:



So, what is an exclamation sentence?

An exclamation sentence is used when someone is surprised. It always starts with 'How' or 'What' and contains a **verb** and a **noun**

What a great footballer you are!

How kind you are!

You can have exclamations that aren't sentences.

These still start with 'How' or 'What' but have no verb.

What fun!

How lovely!

But what about the other ways of using the exclamation mark?



Use it for a command.



It makes it sound like someone is shouting.

Use it for surprise or excitement.



Compare these sentences.

Without an!	With an!
I love your hair.	I love your hair!
How funny you are.	How funny you are!
What a lovely pie that is.	What a lovely piethat is!
Thank you very much for coming.	Thank you very much for coming!
We are going on holiday.We are	going on holiday!

Discuss: What's the difference?



An exclamation mark can:



- be used for an exclamation phrase starting with 'How' or 'What';
- •be used in a exclamation sentence that starts with 'How' or 'What' **and**contains a verb and a noun;
- •be used in other ways to show surprise, emphasis, strength or shouting.

Questions

Questions are sentences that ask something. They usually end with a question mark.

Questions can begin with lots of different question words, including how, what, when, where, when, who, why, are, is and lots more...

E.g. When are you going to the park?



Ends with a question mark.



It needs an answer – you need to say what time you are going to the park.

Confusion!



- Both exclamations and questions can begin with 'how' and 'what'.
- Both exclamations and questions can include a verb.
- · Exclamations, and not questions, end with an exclamation mark.
- Questions, and not exclamations, end with a question mark.
- Questions need an answer as they are asking something. Exclamations do not.
- Exclamations exclaim shock, surprise or wonder at something. Questions do not.

Have a go: Question or **Exclamation?**

What a good treat to see you here!

What a good treat it is to see you here! Verb is 'see'

- Ends with an exclamation mark!
- Doesn't have a question mark
- Doesn't need an answer



It's... an exclamation!

Have a go: Question or **Exclamation?**

Are you finished yet?

Are you finished yet? Verb is 'finished' Needs an answer

- Ends with a question mark
- X Doesn't have an exclamation mark
- × Doesn't start with 'what' or 'how'



It's... a question!

Have a go: Question or **Exclamation?**

Do you have many pets?

Do you have many pets? Verb is 'have'

- Needs an answer
- Ends with a question mark
- * Doesn't have an exclamation mark




It's... a question!

Have a go: Question or Exclamation?

How annoying to be inside when it's sunny!

How annoying to be inside when it's sunny!

- Verb is 'be'
- √ Starts with 'how'
- V Ends with an <u>exclamation mark</u>
- * Doesn't have a question mark
- × Doesn't need an answer



It's... an exclamation!

